

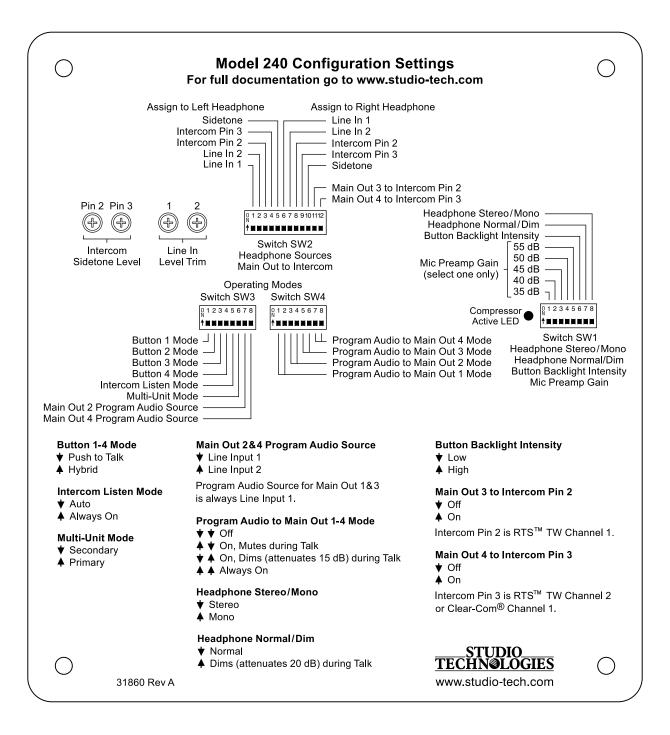
Model 240 Producer's Console

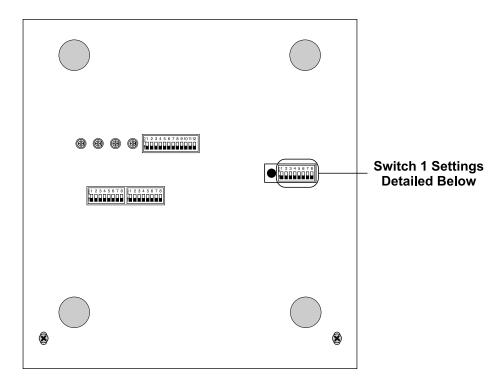



Configuration Guide

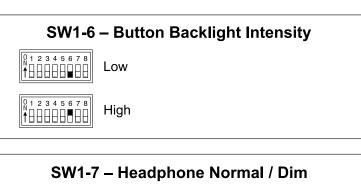
This Configuration Guide is applicable for the following serial numbers:

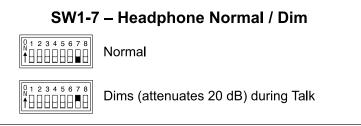
M240-00151 and later

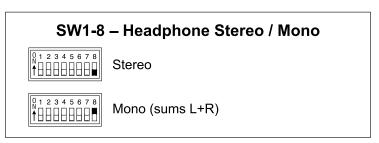


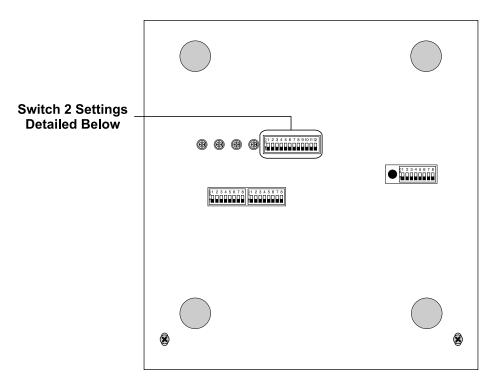





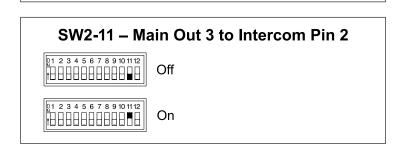


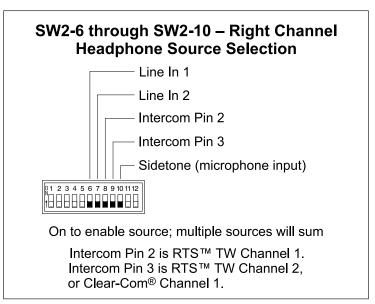


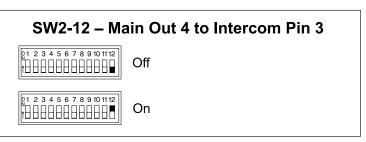


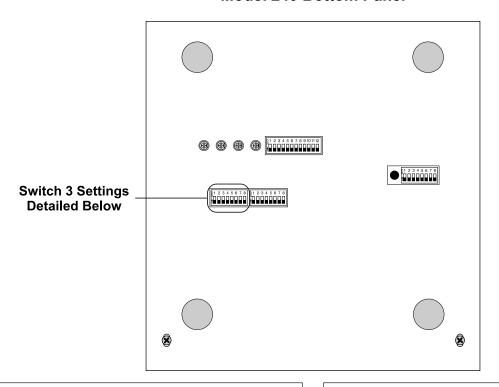
















Push to Talk



Hybrid (press and hold to enable, tap to latch)

SW3-5 - Intercom Listen Mode



Auto



Always On

SW3-2 - Button 2 Mode



Push to Talk



Hybrid (press and hold to enable, tap to latch)

SW3-6 - Multi-Unit Mode



Secondary



Primary

SW3-3 - Button 3 Mode



Push to Talk



Hybrid (press and hold to enable, tap to latch)

SW3-7 – Main Out 2 Program Audio Source



Line Input 1

Program Audio source for Main Out 1 & 3 is always Line Input 1.



Line Input 2

SW3-4 – Button 4 Mode



Push to Talk



Hybrid (press and hold to enable, tap to latch)

SW3-8 – Main Out 4 Program Audio Source



Line Input 1

Program Audio source for Main Out 1 & 3 is always Line Input 1.



Line Input 2

