
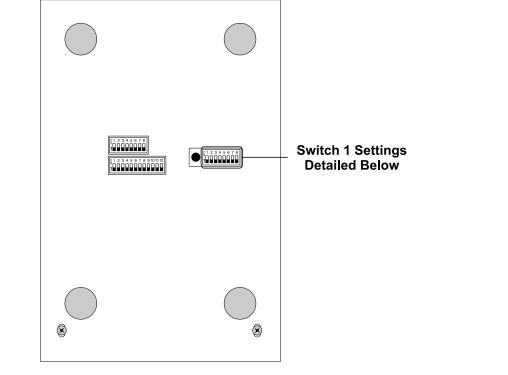


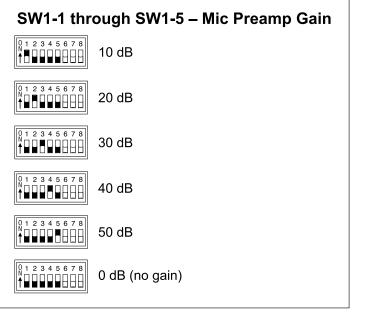
# **Configuration Guide**


This Configuration Guide is applicable for the following serial numbers: M212-01151 and later

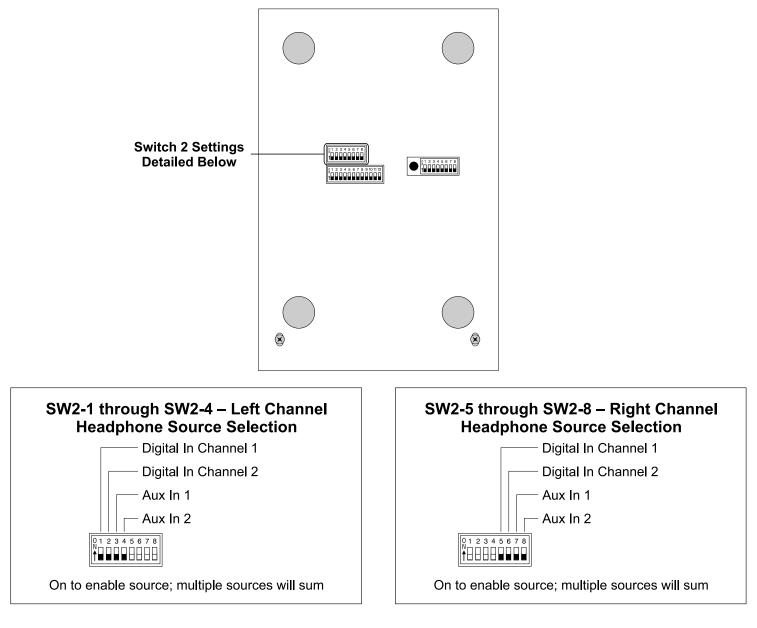


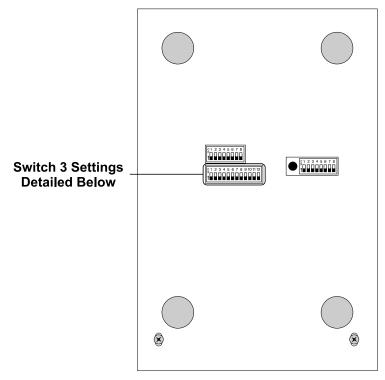




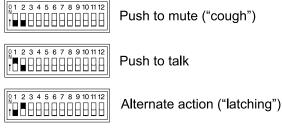








#### SW3-1 and SW3-2 – Main Button Mode



Hybrid (press and hold to enable, tap to latch)

# SW3-3 – Talkback Button Mode



Push to talk

Hybrid (press and hold to enable, tap to latch)

# SW3-4 – Headphone Control Mode



Dual channel ("level/level")

Stereo ("level/balance")

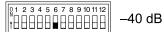
# SW3-5 – Headphone Control Operation

0123456789101112 

Reverse left/right

Normal

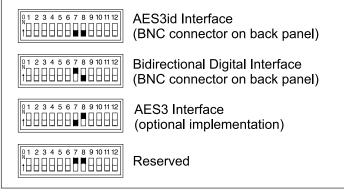
#### SW3-6 – Headphone Output Minimum Level



0 1 2 3 4 5 6 7 8 9 10 11 12 1 2 3 4 5 6 7 8 9 10 11 12

Full mute

# SW3-7 and SW3-8 – Digital Input Source



Switch 3 Settings Continued Next Page

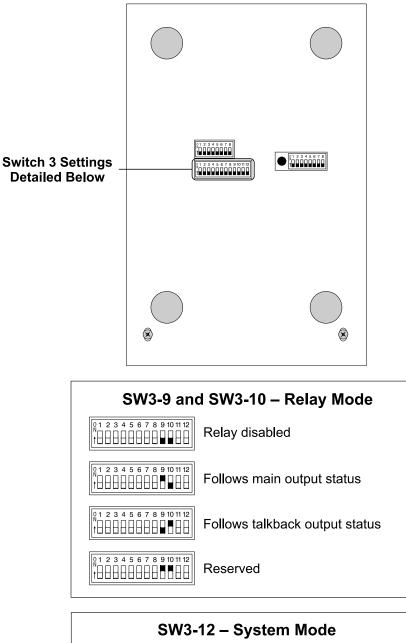


Image: Swy3-12 – System Wode

Image: Swy3-12 – Swy3-10112

Image: Swy3-12